Viral Gastroenteritis Outbreaks in Europe, 1995–2000

Ben A. Lopman,*† Mark H. Reacher,* Yvonne van Duijnhoven,‡ François-Xavier Hanon,§
David Brown,† and Marion Koopmans‡¹

To gain understanding of surveillance and epidemiology of viral gastroenteritis outbreaks in Europe, we compiled data from 10 surveillance systems in the Foodborne Viruses in Europe network. Established surveillance systems found *Norovirus* to be responsible for >85% (N=3,714) of all nonbacterial outbreaks of gastroenteritis reported from 1995 to 2000. However, the absolute number and population-based rates of viral gastroenteritis outbreaks differed markedly among European surveillance systems. A wide range of estimates of the importance of foodborne transmission were also found. We review these differences within the context of the sources of outbreak surveillance information, clinical definitions, and structures of the outbreak surveillance systems.

Iral pathogens are the most common cause of gastroenteritis in industrialized countries (1,2). Mead et al. have estimated that of the 38.6 million annual cases of gastroenteritis in the United States, 30.8 million (80%) are the result of viral infections (3). Enteric viral pathogens include *Rotovirus A, Astrovirus*, adenovirus, and *Sapovirus*, but most viral gastroenteritis infections are caused by *Norovirus* (formerly Norwalk-like viruses) (1–3). The use of molecular diagnostics including reverse-transcriptase polymerase chain reaction (RT-PCR) and antigen detecting enzyme immunoassays (EIA) (4–20) have changed researchers' understanding of the epidemiology of human *Caliciviridae* (including *Norovirus* and *Sapovirus*) (21). For example, using RT-PCR assays, Pang et al. showed that caliciviruses were as common a cause of infection as rotaviruses among children <2 years of age (22).

In addition, many reports have established the importance of noroviruses as a cause of outbreaks of food- and waterborne illness (23–28), though estimates of the proportion of infection spread by these modes vary widely: from 14% in England and Wales (29) to <40% in the United States (7). While person-toperson transmission is probably the mode of infection of most cases, food- and waterborne infections may be of particular importance since these outbreaks have the potential to involve large numbers of people and wide geographic areas and, perhaps, to introduce new variants to an area (30).

*Public Health Laboratory Service Communicable Disease Surveillance Centre, London, England; †Central Public Health Laboratory, London, England; †National Institute for Public Health and the Environment (RIVM), the Netherlands; and §Statens Serum Institute, Copenhagen, Denmark

A research network to study foodborne viruses in Europe was recently funded by the European Union. Through this project, the participant institutes have networked their virologic and epidemiologic surveillance in order to detect transnational outbreaks, elucidate transmission routes, and make international comparisons of the epidemiology of viral gastroenteritis. We chose to study outbreaks rather than community cases because viral gastroenteritis is a very common infection (1); therefore, enumeration of epidemics (or outbreaks) may be more practical and useful since individual cases are poorly reported (31). International comparisons of surveillance data are difficult because criteria for effective surveillance customarily varies across borders (32).

The objective of this survey was to capture information on the structure of outbreak surveillance in each country (including sources of data and definitions employed) and to gain estimates of the frequency of outbreaks, as well as to compare the setting of outbreaks, the importance of foodborne transmission, and the use of characterization techniques. We present surveillance data from viral gastroenteritis outbreaks from 1995 to 2000 collected by participant European countries. These data provide baseline information for future harmonization and comparison efforts.

Methods

A questionnaire was sent by e-mail to the project leaders of the 13 participant institutions (from 10 countries) in the Foodborne Viruses in Europe group. The questionnaire, administered in English, was developed and completed in collaboration with research and medical virologists and epidemiologists working in viral gastroenteritis surveillance. General information on surveillance systems (including sources of data, estimate of national population under surveillance, definition of a viral gastroenteritis outbreak, and number of such outbreaks investigated) was collected for the period 1995–2000. More detailed epidemiologic data (setting, mode of

¹On behalf of the Foodborne Viruses in Europe group, which includes: the Netherlands: M. Koopmans, H. Vennena, Y. van Duynhoven, and M.A. Widdowson; Finland: K.-H. von Bonsdorff, L. Maunula; Denmark: B. Böttiger, K. Mølbak, F.X. Hanon; Sweden: L. Svensson, K.-O. Hedlund, Maria Thorvag, Juan Carrique-Mas; United Kingdom: D. Brown, M. Reacher, J. Green, B. Lopman; Germany: E. Schreier, H. Gelderblom, Andrea Ammon; Spain: A. Sanchez-Faquier, G. Hernández-Pezzi, A. Bosch, J. Buesa; France: F. LeGuyader, P. Pothier, E. Kohli; Italy: F. Ruggeri, D. DeMedici; and Slovenia: M. Poljsak-Prijatelj, A. Hocevar-Grom.

transmission, and implicated food vehicles) were collected from outbreaks that occurred in 2000. Contributors were sent a summary report and asked to confirm that the data presented accurately represented their surveillance.

Results

Data Sources of Surveillance Systems

One completed survey questionnaire was received from all 10 countries. A range of sources contributed data on viral gastroenteritis outbreaks for European surveillance systems (Table 1), including diagnostic reference laboratories, local public health staff, food inspectorates, and physicians. We derive our data from routine surveillance except for Germany, where systematic national surveillance was not operational during the survey period. German data were collected from laboratories that performed RT-PCR diagnostics in the surveyed period. The same applies to the Netherlands, Finland, and Sweden, although the collaborating centers in these countries run the sole reference laboratory service.

Outbreak Definition and Geographic Coverage of Surveillance Systems

All surveillance systems reported data collected on outbreaks from the whole population of their respective countries except for Italy, where a small geographically convenient sample of approximately 1% of the population was covered by surveillance (Table 2). Both the criteria and the use of outbreak definitions differed among the surveillance systems (Table 2). Some systems collected information only on incidents that met a specific definition; other systems collected information on all incidents and then applied definitions retrospectively for analysis. Some surveillance systems required laboratory confirmation to attribute an outbreak to an enteric viral pathogen.

Among systems requiring laboratory confirmation, a range of stringency existed from at least one positive sample (England and Wales) to half of all stools positive for virus (Finland and the Netherlands).

Outbreaks Investigated

Outbreak reports were available from the entire surveyed period (1995–2000) from a few countries: England and Wales, Slovenia, Spain, the Netherlands, and Sweden. The overall numbers of outbreaks investigated ranged from 2 in Italy to 1,643 in England and Wales (Table 3).

National outbreak reporting rates for each country were calculated by dividing annual outbreaks by national population (Figure 1). Rates in Sweden (9–22 outbreaks/million in population) were markedly higher than in any other country. In most countries, approximately 3–7 outbreaks per million population were ascertained annually. Since 1997, outbreak reporting rates have been increasing in most countries.

Completeness of Basic Epidemiologic Data

Participants were asked how many of the outbreaks reports from the year 2000 included details on first date of onset, last date of onset, number of persons ill, number of persons hospitalized, number of related deaths, and setting of the outbreak. Completeness of these data differed substantially between countries: none of the data were available from Sweden, whereas data were almost 100% complete for all categories in England and Wales, Denmark, and Slovenia (Figure 2).

Setting of Outbreaks

The settings where reported outbreaks occurred differed substantially by country (Figure 3). In England and Wales, Spain, and the Netherlands, most reported outbreaks occurred in hospitals and residential homes (78%, 64%, and 66%,

Table 1. Sources of information of viral gastroenteritis surveillance systems in the Foodborne Viral	iruses in Europe network
--	--------------------------

		Sources of outbreak data						
Country	Diagnostic microbiology laboratory	Food safety inspectorate	Physician/ patient reports	Local/regional public health authority	Type of outbreaks reported			
Denmark		Yes	Yes	Yes	Food/waterborne			
France	Yes			Yes	Food/waterborne			
England and Wales				Yes	All			
taly	Yes				All			
inland	Yes ^a				All			
Sweden	Yes				All			
Germany	Yes			Yes ^b	All			
Slovenia	Yes			Yes	All			
pain	Yes			Yes	All			
he Netherlands ^c	Yes	Yes	Yes	Yes	All^d			

^aParticipant is sole laboratory performing viral testing, and coordination is conducted at National Public Health Laboratory and National Food Administration.

^dFoodborne only for systems 1 and 2.

^bNorovirus became a reported disease in January 2000. From 1997 to 2000, reports from local health departments were collected unsystematically.

^cDutch national data were collected from three systems: notification system, food safety inspectorate, and laboratory-based system (from diagnostic microbiology laboratories, local/regional public health authorities, physician/patient reports, and other institutions in which outbreaks occurred).

Table 2. National coverage and use of clinical definitions for viral gastroenteritis by European surveillance systems

		Definition of viral	Laboratory	Outbreak definition applied		
Country	National coverage % ^a	gastroenteritis outbreak ^b	confirmation required	As entry criteria in database	Retrospectively for analysis	
Denmark	100	Kaplan's, shellfish		Always	Always	
England and Wales	100	General	Yes	Always	Never	
Finland	100	Clinical	Yes	Always	Never	
France	100	Clinical, shellfish		Always	Never	
Germany						
Italy	1	Clinical		Always	Always	
Slovenia	100	Clinical		Sometimes	Sometimes	
Spain	100	General	Yes	Always	Sometimes	
Sweden	100	Kaplan's, clinical	Yes	Always	Sometimes	
Netherlands	100	System 1: clinical	Yes	Sometimes	Always	
		System 2: Kaplan's System 3: clinical	Yes			

^aRefers to geographic coverage by surveillance, not completeness of reporting.

respectively), whereas in Denmark, 13 (76%) of 17 reported outbreaks occurred in food outlets. In Denmark, surveillance is done by the Food Safety Inspectorate, which collects reports of suspected foodborne outbreaks only. The Inspectorate is not informed of person-to-person spread outbreaks, which are more commonly seen in residential institutions and hospitals.

In Slovenia, the majority of reported outbreaks occurred in day-care centers (10/14; 71%), and in France, most reported outbreaks occurred in private houses (7/9; 78%). In France, reporting was recommended only for large outbreaks or if oysters, an item commonly consumed in French households, were the suspected vehicle of infection.

Food and Water as Sources of Outbreaks

Among countries conducting broad-based outbreak surveillance, the following proportions of viral gastroenteritis outbreaks were reported to be associated with food- or waterborne transmission: Finland (24%), the Netherlands (17%), Slovenia (14%), Spain (7%), and England and Wales (7%) (Table 4). Very rarely was laboratory evidence (detection of the same organism in the vehicle and stool specimens) or statistical evidence (case-control or cohort) available that demonstrated the association of the vehicle with illness. During the survey period, Danish and French surveillance almost exclusively focused on outbreaks transmitted through food and water. Therefore, estimates of the proportion of food and water

·				<u> </u>		2000			Total
	1995	1996	1997	1998	1999	All viral organisms	Rotavirus ^a	Norovirus ^a	1995–2000
Denmark				9	11	17	0	17 (100)	37
England and Wales	392	352	151	219	239	290	13 (4)	273 (96)	1,643
Finland			5	27	35	58	1 (2)	56 (97)	125
France	4	9	7	8	19	28	1 (14) ^b	5 (71) ^b	43
Germany			1	53	145	227	0	227(100)	426
Italy	0	0	0	0	0	2	0	2 (100)	2
Slovenia	8	6	8	4	5	14	8 (57)	6 (43)	45
Spain	37	24	25	29	66	55	6 (43) ^c	8 (57) ^c	236
Sweden	81	130	130	130 ^d	190 ^d	195 ^d		190 (97)	856
the Netherlands	25	69	54	36	58	59	5 (13) ^e	32 (84) ^e	301

^aNumber of outbreaks attributed to organism (percentage of year 2000 outbreaks).

^bKaplan's criteria for recognition of *Norovirus* outbreaks (33); clinical, clinical criteria (different from Kaplan's) specifying that cases must be clustered in time and place; general, general definition used for all outbreaks of gastroenteritis with laboratory confirmation required to attribute outbreak to viral pathogen; shellfish, specific criteria used for identifying shell-fish outbreaks.

^bBased on seven laboratory-confirmed viral outbreaks.

^cBased on 14 laboratory-confirmed viral outbreaks.

dApproximate figures.

eBased on 38 laboratory-confirmed viral outbreaks.

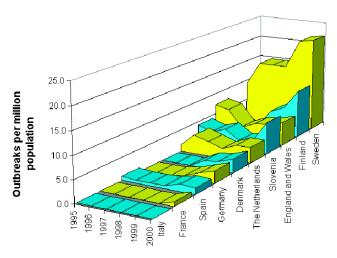


Figure 1. Viral gastroenteritis outbreak rates, European surveillance 1995–2000. Rates based on year 2000 national population estimates.

transmission from these countries cannot be compared to the general estimates in other countries.

Molecular Characterization Techniques

Different molecular techniques were used by participating institutes to characterize virus from outbreaks in 2000. Reverse line blot was used in the Netherlands and Spain, and the heteroduplex mobility assay was used in England and Wales. Sequence analysis was performed in England and Wales, Finland, France, Italy, Germany, Spain, and the Netherlands; EIA were used in England and Wales, and a microplate hybridization technique was used in Finland.

Discussion

Viral gastroenteritis infection, typically a self-limiting condition of short duration in humans, is extremely common and associated with relatively few deaths. Surveillance of outbreaks of this infection, rather than individual cases, may be more appropriate. In our review of the surveillance for this infection in Europe, we found variations in the organizations conducting surveillance, the surveillance definition of a viral gastroenteritis outbreak, the populations under surveillance, and the completeness of descriptive and analytical epidemio-

logic and diagnostic information.

Researchers comparing surveillance information at an international level should consider the outputs of surveillance, as well as the influence of methodology and structure of surveillance on these outputs. Surveillance for viral gastroenteritis in Europe is poorly developed; systems vary in their sources of data, definitions, and use of diagnostic techniques. These differences are reflected in the wide range of numbers of outbreaks, population-based rates, and epidemiologic patterns observed across Europe. Nonetheless, our comparison of this surveillance data was an informative exercise because international epidemiologic databases of viral gastroenteritis infections have not been developed. In many of the countries included in the Foodborne Viruses in Europe network, viral gastroenteritis has not been considered a priority, and these countries do not have a well-developed surveillance system. This inventory of surveillance data will aid in the development of a more consistent and complete surveillance across Europe.

These data clearly show that both the absolute number and the population-based rates of viral gastroenteritis outbreaks differ substantially between European surveillance systems. From 1995 to 2000, 1,643 outbreaks of viral gastroenteritis were investigated by the Public Health Laboratory Service in England and Wales, but the outbreak rates (number of outbreaks/population) were highest in Sweden for every surveyed year. Some variation in these figures occurred because a number of the surveillance systems required laboratory confirmation while others did not (Table 2). However, the criteria suggested by Kaplan et al. to recognize an outbreak of viral etiology is widely used and is generally accepted as an effective clinical tool in the absence of diagnostic information (33). Interestingly, surveillance systems with the most stringent outbreak criteria, including laboratory confirmation of outbreaks (England and Wales, Finland, and Sweden) ascertained the most outbreaks, likely because surveillance in these countries is more developed and integrated better with reporting bodies.

However, even the surveillance systems with the highest figures greatly underascertain viral gastroenteritis. A study of infectious intestinal disease in England and Wales estimated that only 1/300–1,500 cases of *Norovirus* gastroenteritis are reported to national surveillance (34). For a case to be ascer-

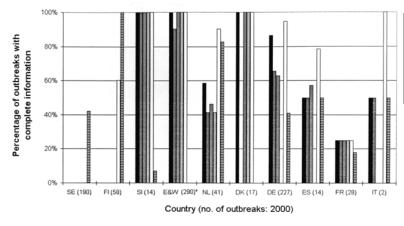




Figure 2. Completeness of epidemiologic and viral characterization information on viral gastroenteritis outbreaks, European surveillance, 2000. SE, Sweden; FI, Finland; SI, Slovenia; E&W, England and Wales; NL, the Netherlands; DK, Denmark; DE, Germany; ES, Spain; FR, France; IT, Italy. *Approximately 500 outbreaks strains were characterized in the United Kingdom, but typing is not linked to epidemiologic data.

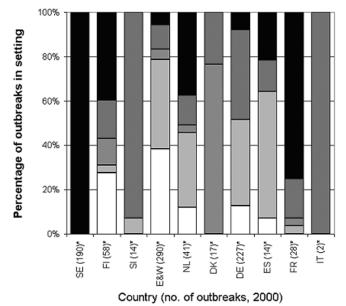


Figure 3. Setting of viral gastroenteritis outbreaks, European surveillance, 2000. SE, Sweden; FI, Finland; SI, Slovenia; E&W, England and Wales; NL, the Netherlands; DK, Denmark; DE, Germany; ES, Spain; FR, France; IT, Italy. *Includes restaurants, cafes, public bars, mobile vendors, canteens, and catered events.

tained by national surveillance, patients must be examined by their primary-care doctor, a specimen must be taken and submitted for laboratory testing, the test must be positive (the amount of false negatives will depend on the diagnostic technique), and the surveillance unit must be notified. Ascertaining outbreaks requires an additional step in which investigators must recognize epidemiologic links between cases. While this chain of events will differ from country to country, the principle of underascertainment affects all surveillance. However, outbreak recognition and investigation will, through case finding, lead to better ascertainment of persons affected in outbreaks.

Although most surveillance systems may be designed for national coverage, reports were incomplete to a varying degree. Ascertained outbreaks varied geographically and were incomplete, as demonstrated by the large variation in reported outbreaks (Table 3).

This survey found that the great majority of European viral outbreaks could be attributed to *Norovirus*. In Denmark, England and Wales, Finland, France, and Sweden, >95% of nonbacterial outbreaks were attributed to noroviruses as were 84% of outbreaks in the Netherlands. The relative number of infections from noroviruses was lower in Slovenia (43%) and Spain (57%), although these estimates are based on a small number of outbreaks (n=14 for both). These figures are consistent with previous reports that *Norovirus* could be detected in 91% of all nonbacterial infectious intestinal disease outbreaks in the Netherlands (9) and 89% of such outbreaks in Sweden (35). Similarly, Fankhauser et al. found *Norovirus* responsible for 96% of nonbacterial outbreaks in the United States (7).

Estimates of the importance of foodborne transmission also varied widely in this survey. Foods were implicated as the vehicle of transmission in 16 (94%) of 17 outbreaks in Denmark and 28 (100%) of 28 outbreaks in France because surveillance systems in these countries were designed to detect foodborne disease. In countries with more general outbreak data, estimates of foodborne transmission were lower: 7 (17%) of 41 in the Netherlands, 14 (24%) of 58 in Finland, and 20 (7%) of 290 in England and Wales, although laboratory and statistical evidence of association with food or water was scant.

The settings of outbreaks also reflected the proportion of reported outbreaks that were ascertained to be foodborne. For example, in Denmark, 75% of all reported outbreaks were set in food outlets. In Spain, the Netherlands, and England and Wales, most reported outbreaks occurred in residential homes and hospitals, with only a small fraction occurring in food outlets.

In Finland, the National Public Health Laboratory is the only facility in the country testing for *Norovirus* and, therefore, is aware of all such investigations. Most other surveil-

			Evide	ence
Country	Total outbreaks	Food/waterborne outbreaks (%)	Laboratory ^a	Statistical ^t
Denmark	17	16 (94)	1	0
England and Wales	290	20 (7)	1	4
Finland	58	14 (24)	0	0
France	28	28 (100)	2	1
Germany	227			
Italy	2	0		
Slovenia	14	2 (14)	0	0
Spain	14	1 (7)	0	1
Sweden	190			
the Netherlands	41	7 (17)	0	2

^aSame organism found in stool specimen and food vehicle.

^bStatistically significant result from cohort or case-control study.

lance systems receive data on outbreaks from a number of sources including local public health authorities, other diagnostic laboratories, and physicians. Surveillance in Denmark is anomalous in that only outbreaks from the national food inspection service are reported, which, in conjunction with the special mention of shellfish in the definition of an outbreak, explains the preponderance of food-related outbreaks in Danish surveillance. Such diversity in data sources and definitions may also explain the differences in estimates among other countries, including those external to the Foodborne Viruses in Europe network. Based on data from 90 outbreaks, Fankhauser et al. estimated that 47% of Norovirus outbreaks in the United States were spread by food (7). This estimate, derived from local and state health department reports, may be affected by reporting bias or may truly reflect different epidemiologic patterns of viral gastroenteritis outbreaks compared to those seen in European countries. Factors that might affect the relative amount of foodborne transmission of *Norovirus* are the virologic quality of food, food-handling guidelines, and infection control practice in health-care settings (36).

DNA sequencing of PCR amplicons, used to characterize outbreak strains by laboratories in England and Wales, Finland, France, Italy, Germany, Spain, and the Netherlands, yields the most virologic information, although this technique is a labor-intensive procedure. The heteroduplex mobility assay (37), as well as an EIA based on one of the Norovirus genotypes (Grimsby virus), was used by the laboratory in England and Wales. Reverse line blot (38) was used in the Netherlands and Spain in 2000 and has since been adopted by a number of the other collaborating institutes to characterize Norovirus. The use of the heteroduplex mobility assay (37), reverse line blot (38), and sequencing to characterize virus has demonstrated the considerable and dynamic genetic diversity of human Caliciviridae (39). The use of such techniques by a wider group may demonstrate important differences in molecular epidemiology between countries and may detect the introduction of a novel strain to an area (40) by tracking and linking outbreaks over wide geographic areas.

In the retrospective survey presented here, determining whether differences in frequency, setting, and importance of foodborne transmission are real or artifacts caused by international variation in surveillance system design was difficult. Timely collection of information for case-control or cohort studies and development of tests for virus detection in food are needed to advance understanding of the extent of foodborne transmission of Norovirus. Success of the Foodborne Viruses in Europe network will depend on the ability to compare both virologic and epidemiologic data. Protocols for harmonizing the characterization of noroviruses and an outbreak questionnaire with a minimum dataset have been defined. While data collection will be harmonized, information will be obtained from an international group whose range of perspectives will yield different interpretations of epidemiologic events. The timely feedback of surveillance data to participants is an essential step in the cycle of continued improvement of a surveillance system (41) that we have made possible through this European Union–funded network. In addition to describing the current state of viral gastroenteritis surveillance in Europe, this report will act as a baseline to interpret prospective outcomes of the Foodborne Viruses in Europe network.

Foodborne Viruses in Europe is funded by the European Commission, Directorate General Research under the Quality of Life and Management of Living Resources- QLK1-CT-1999-00594.

Mr. Lopman is an epidemiologist at the Gastrointestinal Diseases Division of the Public Health Laboratory Communicable Disease Surveillance Centre. He coordinates the epidemiologic surveillance for the Foodborne Viruses in Europe consortium.

References

- de Wit MA, Koopmans MP, Kortbeek LM, Wannet WJ, Vinje J, van Leusden F, et al. Sensor, a population-based cohort study on gastroenteritis in the Netherlands: incidence and etiology. Am J Epidemiol 2001;154:666–74.
- Tompkins DS, Hudson MJ, Smith HR, Eglin RP, Wheeler JG, Brett MM, et al. A study of infectious intestinal disease in England: microbiological findings in cases and controls. Commun Dis Public Health 1999;2:108– 13
- Mead PS, Slutsker L, Dietz V, McCaig LF, Bresee JS, Shapiro C, et al. Food-related illness and death in the United States. Emerg Infect Dis 1999:5:607-25.
- Jiang X, Wang J, Graham DY, Estes MK. Detection of Norwalk virus in stool by polymerase chain reaction. J Clin Microbiol 1992;30:2529–34.
- Ando T, Monroe SS, Gentsch JR, Jin Q, Lewis DC, Glass RI. Detection and differentiation of antigenically distinct small round-structured viruses (Norwalk-like viruses) by reverse transcription-PCR and southern hybridization. J Clin Microbiol 1995;33:64–71.
- De Leon R, Matsui SM, Baric RS, Herrmann JE, Blacklow NR, Greenberg HB, et al. Detection of Norwalk virus in stool specimens by reverse transcriptase-polymerase chain reaction and nonradioactive oligoprobes. J Clin Microbiol 1992;30:3151–7.
- Fankhauser RL, Noel JS, Monroe SS, Ando T, Glass RI. Molecular epidemiology of "Norwalk-like viruses" in outbreaks of gastroenteritis in the United States. J Infect Dis 1998;178:1571–8.
- Noel JS, Ando T, Leite JP, Green KY, Dingle KE, Estes MK, et al. Correlation of patient immune responses with genetically characterized small round-structured viruses involved in outbreaks of nonbacterial acute gastroenteritis in the United States, 1990 to 1995. J Med Virol 1997;53:372–83
- Vinjé J, Koopmans MP. Molecular detection and epidemiology of small round-structured viruses in outbreaks of gastroenteritis in the Netherlands. J Infect Dis 1996;174:610–5.
- Yamazaki K, Oseto M, Seto Y, Utagawa E, Kimoto T, Minekawa Y, et al. Reverse transcription-polymerase chain reaction detection and sequence analysis of small round-structured viruses in Japan. Arch Virol Suppl 1996;12:271–6.
- Hale A, Lewis D, Green J, Jiang X, Brown D. Evaluation of an antigen capture ELISA based on recombinant Mexico virus capsid protein. Clin Diagn Virol 1996;5:27–35.
- Green KY, Lew JF, Jiang X, Kapikian AZ, Estes MK. Comparison of the reactivities of baculovirus-expressed recombinant Norwalk virus capsid antigen with those of the native Norwalk virus antigen in serologic assays and some epidemiologic observations. J Clin Microbiol 1993;31:2185–91.
- Jiang X, Cubitt D, Hu J, Dai X, Treanor J, Matson DO, et al. Development of an ELISA to detect MX virus, a human calicivirus in the snow Mountain agent genogroup. J Gen Virol 1995;76 (Pt 11):2739–47.

RESEARCH

- Nakata S, Estes MK, Chiba S. Detection of human calicivirus antigen and antibody by enzyme-linked immunosorbent assays. J Clin Microbiol 1988;26:2001–5.
- Vipond IB, Pelosi E, Williams J, Ashley CR, Lambden PR, Clarke IN, et al. A diagnostic EIA for detection of the prevalent SRSV strain in United Kingdom outbreaks of gastroenteritis. J Med Virol 2000;61:132–7.
- Hardy ME, Tanaka TN, Kitamoto N, White LJ, Ball JM, Jiang X, et al. Antigenic mapping of the recombinant Norwalk virus capsid protein using monoclonal antibodies. Virology 1996;217:252–61.
- Schreier E, Doring F, Kunkel U. Molecular epidemiology of outbreaks of gastroenteritis associated with small round structured viruses in Germany in 1997/98. Arch Virol 2000;145:443–53.
- Green J, Gallimore CI, Norcott JP, Lewis D, Brown DW. Broadly reactive reverse transcriptase polymerase chain reaction for the diagnosis of SRSV-associated gastroenteritis. J Med Virol 1995;47:392–8.
- Legeay O, Caudrelier Y, Cordevant C, Rigottier-Gois L, Lange M. Simplified procedure for detection of enteric pathogenic viruses in shellfish by RT-PCR. J Virol Methods 2000;90:1–14.
- Lodder WJ, Vinje J, van De Heide R, de Roda H, Leenen EJ, Koopmans MP. Molecular detection of Norwalk-like caliciviruses in sewage. Appl Environ Microbiol 1999;65:5624–7.
- Glass RI, Noel J, Ando T, Fankhauser R, Belliot G, Mounts A, et al. The epidemiology of enteric caliciviruses from humans: a reassessment using new diagnostics. J Infect Dis 2000;181(Suppl 2):S254–61.
- Pang XL, Honma S, Nakata S, Vesikari T. Human caliciviruses in acute gastroenteritis of young children in the community. J Infect Dis 2000;181(Suppl 2):S288–94.
- Anderson AD, Garrett VD, Sobel J, Monroe SS, Fankhauser RL, Schwab KJ, et al. Multistate outbreak of Norwalk-like virus gastroenteritis associated with a common caterer. Am J Epidemiol 2001;154:1013–9.
- Cliver DO. Virus transmission via food. World Health Stat Q 1997;50:90– 101
- Daniels NA, Bergmire-Sweat DA, Schwab KJ, Hendricks KA, Reddy S, Rowe SM, et al. A foodborne outbreak of gastroenteritis associated with Norwalk-like viruses: first molecular traceback to deli sandwiches contaminated during preparation. J Infect Dis 2000;181:1467–70.
- Kuritsky JN, Osterholm MT, Greenberg HB, Korlath JA, Godes JR, Hedberg CW, et al. Norwalk gastroenteritis: a community outbreak associated with bakery product consumption. Ann Intern Med 1984;100:519–21.
- Parashar UD, Dow L, Fankhauser RL, Humphrey CD, Miller J, Ando T, et al. An outbreak of viral gastroenteritis associated with consumption of sandwiches: implications for the control of transmission by food handlers. Epidemiol Infect 1998;121:615–21.

Use of trade names is for identification only and does not imply endorsement by the Public Health Service or by the U.S. Department of Health and Human Services.

- Wang J, Jiang X, Madore HP, Gray J, Desselberger U, Ando T, et al. Sequence diversity of small, round-structured viruses in the Norwalk virus group. J Virol 1994;68:5982–90.
- Dedman D, Laurichesse H, Caul EO, Wall PG. Surveillance of small round structured virus (SRSV) infection in England and Wales, 1990–5. Epidemiol Infect 1998;121:139–49.
- Hedberg CW, Osterholm MT. Outbreaks of food-borne and waterborne viral gastroenteritis. Clin Microbiol Rev 1993;6:199–210.
- 31. Sethi D, Wheeler J, Rodrigues LC, Fox S, Roderick P. Investigation of under-ascertainment in epidemiological studies based in general practice. Int J Epidemiol 1999;28:106–12.
- Thacker SB. Surveillance. In: Gregg M, editor. Field epidemiology. New York: Oxford University Press; 1996. p. 16–34.
- 33. Kaplan JE, Feldman R, Campbell DS, Lookabaugh C, Gary GW. The frequency of a Norwalk-like pattern of illness in outbreaks of acute gastroenteritis. Am J Public Health 1982;72:1329–32.
- Wheeler JG, Sethi D, Cowden JM, Wall PG, Rodrigues LC, Tompkins DS, et al. Study of infectious intestinal disease in England: rates in the community, presenting to general practice, and reported to national surveillance. The Infectious Intestinal Disease Study Executive. BMJ 1999;318:1046–50.
- Hedlund KO, Rubilar-Abreu E, Svensson L. Epidemiology of calicivirus infections in Sweden, 1994–1998. J Infect Dis 2000;181(Suppl 2):S275– 80
- Chadwick PR, Beards G, Brown D, Caul EO, Cheesbrough J, Clarke I, et al. Management of hospital outbreaks of gastro-enteritis due to small round structured viruses. J Hosp Infect 2000;45:1–10.
- Mattick KL, Green J, Punia P, Belda FJ, Gallimore CI, Brown DW. The heteroduplex mobility assay (HMA) as a pre-sequencing screen for Norwalk-like viruses. J Virol Methods 2000;87:161–9.
- Vinjé J, Koopmans MP. Simultaneous detection and genotyping of "Norwalk-like viruses" by oligonucleotide array in a reverse line blot hybridization format. J Clin Microbiol 2000;38:2595

 –601.
- Koopmans M, Vinjé J, de Wit M, Leenen I, van der Poel W, van Duynhoven Y. Molecular epidemiology of human enteric caliciviruses in the Netherlands. J Infect Dis 2000;181(Suppl 2):S262–9.
- Koopmans M. Molecular epidemiology of human enteric caliciviruses in the Netherlands. Gastroenteritis viruses. Chichester (U.K.): Wiley, 2001. p. 197–218.
- Centers for Disease Control and Prevention. Updated guidelines for evaluating public health surveillance systems. MMWR Morb Mortal Wkly Rep 2001;50:1–35.

Address for correspondence: Ben Lopman, Gastrointestinal Diseases Division, Communicable Disease Surveillance Centre, 61 Colindale Avenue, London, England NW9 5EQ; fax: +44 208 200 7868; e-mail: blopman@phls.org.uk



EMERGING INFECTIOUS DISEASES A Peer-Reviewed Journal Tracking and Analyzing Disease Trends

Emerging Infectious Diseases launches Web-based manuscript submission and peer review in 2003

Emerging Infectious Diseases has launched a Web-based system for manuscript submission and peer review. The system allows authors, reviewers, editors, and editorial office staff direct access to journal operations through the Web.

To submit a manuscript using Manuscript Central:

- 1.Access the Emerging Infectious Diseases Web site (www.cdc.gov/eid).
- 2.Click on Submit Manuscript (upper right hand side), which takes you to the Manuscript Central Web site.