# Factors Associated with Delayed or Missed Second-Dose mRNA COVID-19 Vaccination among Persons ≥12 Years of Age, United States

Lu Meng, Neil Chandra Murthy, Bhavini Patel Murthy, Elizabeth Zell, Ryan Saelee, Megan Irving, Hannah E. Fast, Patricia Castro Roman, Adam Schiller, Lauren Shaw, Carla L. Black, Lynn Gibbs-Scharf, LaTreace Harris, Terence Chorba

To identify demographic factors associated with delaying or not receiving a second dose of the 2-dose primary mRNA COVID-19 vaccine series, we matched 323 million single Pfizer-BioNTech (https://www.pfizer.com) and Moderna (https://www.modernatx.com) COVID-19 vaccine administration records from 2021 and determined whether second doses were delayed or missed. We used 2 sets of logistic regression models to examine associated factors. Overall, 87.3% of recipients received a timely second dose (≤42 days between first and second dose), 3.4% received a delayed second dose (>42 days between first and second dose), and 9.4% missed the second dose. Persons more likely to have delayed or missed the second dose belonged to several racial/ethnic minority groups, were 18-39 years of age, lived in more socially vulnerable areas, and lived in regions other than the northeastern United States. Logistic regression models identified specific subgroups for providing outreach and encouragement to receive subsequent doses on time.

In December 2020, the US Food and Drug Administration (FDA) issued Emergency Use Authorizations (EUAs) for the Pfizer BioNTech (https://www. pfizer.com) and Moderna (https://www.modernatx. com) 2-dose primary mRNA COVID-19 vaccine series

Author affiliations: Centers for Disease Control and Prevention Atlanta, Georgia, USA (L. Meng, N.C. Murthy, B.P. Murthy, E. Zell, R. Saelee, M. Irving, H.E. Fast, P. Castro Roman, A. Schiller, L. Shaw, C.L. Black, L. Gibbs-Scharf, L. Harris, T. Chorba); General Dynamics Information Technology Inc., Falls Church, Virginia, USA (L. Meng); Stat-Epi Associates, Inc., Ponte Vedra Beach, Florida, USA (E. Zell); Deloitte Consulting LLP, New York, New York, USA (M. Irving); Booz Allen Hamilton, Inc., McLean, Virginia, USA (A. Schiller)

(1,2). The Centers for Disease Control and Prevention (CDC) Advisory Committee on Immunization Practices, part of the National Center for Immunization and Respiratory Diseases, prioritized certain populations to be offered the COVID-19 vaccination first, including healthcare personnel, long-term care facility residents, persons  $\geq$ 65 years of age, persons 16–64 years of age with high-risk medical conditions, and essential workers (3). Starting in March 2021, Pfizer-BioNTech and Moderna COVID-19 vaccines have been available at pharmacies and from other medical practice providers for anyone  $\geq 16$  years of age. In the 1-year period of this analysis, the recommended intervals between the 2 primary doses were 21 days for the Pfizer-BioNTech vaccine and 28 days for the Moderna vaccine (4). On May 10, 2021, FDA expanded the EUA for the Pfizer COVID-19 vaccine to include persons 12-15 years of age (5). During August-November 2021, FDA approved a series of EUAs: 1 for an additional primary dose for immunocompromised persons and 1 for a booster dose for persons >18 years of age (6).

In the summer of 2021, one of every 10 US persons received the first dose of an mRNA COVID-19 vaccine,  $\approx$ 15 million still had not received the second dose, and many more had received the second dose outside the recommended intervals between doses (7). Persons who start the primary series are presumably amenable to initial vaccination but may then either delay completing or may fail to complete the series. Delayed or missed recommended COVID-19 vaccine doses can hamper national efforts to reduce COVID-19–associated illness, hospitalization, and death (8–10). More information about this population is valuable for addressing second-dose vaccination

DOI: https://doi.org/10.3201/eid2808.220557

#### RESEARCH

barriers and devising interventions to increase primary series completion.

To support nationwide COVID-19 immunization efforts, we performed an analysis to identify demographic factors associated with receiving 1 dose of the 2-dose primary mRNA vaccine series but delaying the second dose or not completing the series. The study was reviewed by CDC and conducted consistent with applicable federal law and CDC policy.

## Methods

We analyzed COVID-19 mRNA vaccine administration data among persons >12 years of age in the United States during December 14, 2020-December 31, 2021. US COVID-19 vaccine administration data are reported from jurisdictions, pharmacies, and federal entities to CDC via immunization information systems, the CDC Vaccine Administration Management System, or direct data submission (11). De-identified vaccination records from Idaho were reported for persons  $\geq$ 18 years of age; all other states, excluding Texas, and the District of Columbia reported vaccination records for persons  $\geq$ 12 years of age. For this analysis, so that all persons who had received a first dose had sufficient time to receive a second dose within a conventionally permissible time frame, we included in our analysis all persons ≥12 years of age who received a first dose of an mRNA vaccine on or before September 30, 2021, which would allow ≥3 months (October 1, 2021–December 31, 2021) after a first dose to have received a second dose. We matched de-identified first- and second-dose records according to a unique recipient number (not associated with recipients' personally identified information) assigned by the reporting entity and an 8-12-digit reporting source code. For each recipient, we calculated the number of days between the first and second doses. To enable scheduling considerations and other unintended or systematic delays, we defined receipt of a timely second dose as a second dose administered <42 days after the first dose. We defined a delayed second dose as a second dose administered >42 days after the first dose. Although data on the efficacy of second mRNA COVID-19 vaccine doses administered beyond this window are limited, we chose a cutoff of 42 days because that has been the limit of days between doses conventionally considered permissible when a delay is unavoidable (4). We defined a missed second dose as receipt of the first dose but not having a matching second dose on record. We excluded from analysis persons whose records indicated that the second dose was administered earlier than the vaccine brand-specific recommended dosing interval, with a

4-day grace period, which for this study we defined as 17 days (Pfizer-BioNTech) and 24 days (Moderna). We included recipients of both mRNA vaccine brands (e.g., first dose Pfizer-BioNTech and second dose Moderna vaccine). We determined second-dose timing according to brand of the first-dose vaccine.

On the basis of the inclusion criteria and definitions, we attempted to match 323 million mRNA COVID-19 vaccine administration records reported to CDC as doses having been administered during December 14, 2020–December 31, 2021, including 170,865,184 first-dose records issued by September 30, 2021, and 153,791,171 second-dose records issued by December 31, 2021. We excluded 15,017,733 (8.8%) records for which county of residence was missing. We built logistic regression models to examine sociodemographic factors associated with a delayed second dose (model 1) or a missed second dose (model 2) (Figure 1).

## **Dependent Variables**

In model 1, recipients whose second dose was delayed were classified as 1 and recipients who received a timely second dose were classified as 0. Recipients who did not receive a second dose were excluded from this model.

In model 2, recipients who did not receive a second dose were classified as 1 and recipients who received a timely second dose were classified as 0. Recipients who received a delayed second dose were excluded from this model.

#### **Independent Variables**

We included in the model the fundamental demographic information reported to CDC in the vaccine administration records, including recipient's age, sex, race/ethnicity, and postal code. In addition, we derived the CDC/Agency for Toxic Substances and Disease Registry Social Vulnerability Index (SVI) scores and the CDC Urban-Rural Classification scores from vaccination records according to the recipient's county of residence (12,13). We generated urbanrural classification and SVI score tertiles of county of residence (low, medium, high) for each record. Higher SVI scores indicated counties that were more socially vulnerable. Independent variables for the 2 logistic regression models included first-dose vaccine type (Pfizer-BioNTech, Moderna), age group (12-17, 18-39, 40-64, ≥65 years), sex (male, female), race/ethnicity (Hispanic, non-Hispanic Asian/Other Pacific Islander, non-Hispanic Black, non-Hispanic White, non-Hispanic American Indian/Alaska Native, other/unknown), US region of residence (South,

#### Delayed or Missed Second COVID-19 Vaccination

Second dose timing	Pfizer Moderna		Records from initial query	%
Timely second dose	≤42 days aft	148,021,753	86.63	
Delayed second dose	>42 days aft	5,769,418	3.38	
Missed second dose	No record of	17,074,013	9.99	
Total	170,865,184			-

Logistic regression model 1: Factors associated with a delayed second dose

Second dose timing	Records included in model	%	
Timely second dose	135,979,226	96.30	
Delayed second dose	5,224,993	3.70	
Missed second dose	14,643,232	-	

Defined as 0 Defined as 1

Logistic regression model 2: Factors associated with a missing second dose

Second dose timing	Records included in model	%
Timely second dose	135,979,226	90.28
Delayed second dose	5,224,993	-
Missed second dose	14,643,232	9.72

**Figure 1.** Logistic regression models built to examine sociodemographic factors associated with missed or delayed second doses in primary series of mRNA COVID vaccination among persons ≥12 years of age, United States. The table at the top includes all records from initial query that met the inclusion criteria. The lower 2 sub-tables provide the number of records included in each of the 2 multivariable logistic regression models. Pfizer-BioNTech, https://www.pfizer.com; Moderna, https://www.modernatx.com.

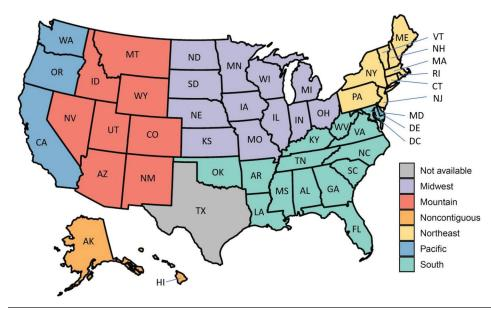
Midwest, Mountain, Pacific, Northeast, Noncontiguous [Figure 2]), SVI tertile of county of residence (low, medium, high), and urbanicity (metro, nonmetro). In our results, racial/ethnic groups are reported as Hispanic, Asian, Black, White, American Indian/Alaska Native, and other/unknown.

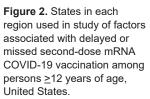
We based odds ratio (OR) and 95% CI calculations on regression estimates and performed descriptive analyses for all input variables. We included in this study factors for which OR was >1.150 or <0.850. All analyses were conducted in the cloud-based data platform Microsoft Azure DataBricks (https://azure. microsoft.com/en-us/services/databricks).

## Results

In total, we attempted to match 155,847,451 records of first-dose mRNA vaccine receipt containing recipient's county of residence (91.2% of the total 170,865,184 first-dose records) to records of seconddose mRNA vaccine receipt. We merged those records with SVI and urbanicity variables and included them in the descriptive analyses and multivariable logistic regression models. Of the 155,847,451 firstdose mRNA vaccination records, matching indicated that 135,979,226 (87.3%) persons received a timely second dose and that 5,224,993 (3.4%) received a delayed second dose; 14,643,232 (9.4%) first-dose records lacked a matched second-dose record and the first-dose recipients were considered to have missed the second dose (Table 1). Of all first-dose recipients, 41.9% were White, 11.3% were Hispanic, 7.2% were Black, 4.4% were Asian, 0.7% were American Indian/ Alaska Native, and 34.5% were of other/unknown race/ethnicity. Of all recipients, 46.2% were male, and mean (±SD) age was 48.0 (±20.3) years.

Model 1 of the 2 logistic regression models (Table 2) shows the results of the logistic regression model examining factors associated with a delayed second dose, conditional on receiving a second dose. Model 1 analyzed a total of 141,204,219 matched first- and second-dose pairs; of those, 135,979,226 (96.3%) first-dose recipients received a timely second dose and 5,224,993 (3.7%) received a delayed second dose. Compared with initial Pfizer-BioNTech vaccine recipients, initial





Moderna vaccine recipients were more likely to have received a delayed second dose (OR 1.267, 95% CI 1.265–1.270). Recipients 18–39 years of age were more likely to have received a delayed second dose compared with recipients 12-17 years of age (OR 0.763, 95% CI 0.759–0.766). Compared with recipients who resided in low SVI tertile counties, those in high SVI tertile counties were more likely to have received a delayed second dose (OR 1.198, 95% CI 1.196-1.201). Compared with White recipients, delayed receipt of a second dose was more likely among American Indian/Alaska Native (OR 1.508, 95% CI 1.494-1.522), Black (OR 1.310, 95% CI 1.305-1.314), and Hispanic (OR 1.172, 95% CI 1.168-1.175) persons. Compared with recipients who resided in counties in the Northeast, delayed receipt of a second dose was more likely among persons who resided in counties in the South (OR 1.425, 95% CI 1.421–1.429), Pacific (OR 1.507, 95%) CI 1.503,1.512), Noncontiguous (OR 1.886, 95% CI 1.863-1.909), and Mountain (OR 1.648, 95% CI 1.641-1.655) regions.

Model 2 of the 2 logistic regression models (Table 2) shows the result of the model examining factors associated with a missed second dose. Model 2 analyzed a total of 150,622,458 first-dose records; of these, 135,979,226 (90.3%) first-doses recipients receieved a timely second dose and 14,643,232 (9.7%) missed the second dose. First-dose recipients 18–39 years of age were more likely to have missed the second dose compared with those 40–64 (OR 0.740, 95% CI 0.739–0.741) and ≥65 (OR 0.743, 95% CI 0.742–0.744) years of age. Compared with first-dose recipients who resided in counties in the low SVI tertile, the second dose was more likely to have been missed by persons in medium

(OR 1.297, 95% CI 1.295–1.299) and high SVI tertile counties (OR 1.168, 95% CI 1.166–1.170). Compared with White first-dose recipients, the second dose was more likely to have been missed by American Indian/Alaska Native (OR 2.760, 95% CI 2.746–2.774), Black (OR 1.377, 95% CI 1.373–1.380), Hispanic (OR 1.751, 95% CI 1.748–1.754) recipients, and those of other or unknown race (OR 1.487, 95% CI 1.485–1.489). Compared with first-dose recipients who resided in counties in the Northeast, the second dose was more likely to have been missed by persons who resided in counties in the Pacific (OR 1.566, 95% CI 1.563–1.568), Noncontiguous (OR 3.038, 95% CI 3.020–3.056), and South (OR 1.319, 95% CI 1.317–1.322) regions.

## Discussion

By building models based on millions of US vaccination records to analyze sociodemographic factors associated with delayed or missed second doses in a 2-dose primary mRNA COVID-19 vaccine series, we identified population subgroups that might benefit from targeted interventions aimed at encouraging timely receipt of a second dose and at increasing access and demand for a booster dose. Findings from this study (Table 1) align with previous US reports that nearly 1 in 10 persons who began a 2-dose CO-VID-19 mRNA vaccination series had not received a second dose (7).

Compared with first-dose recipients 18–39 years of age, recipients 40–64 and  $\geq$ 65 years of age were less likely to have missed a second dose. Persons in older age groups had more time to complete their primary series, given the prioritization when COVID-19 vaccine first became available. Older adults also are at

higher risk for severe COVID-19 illness and may have been more motivated to become fully vaccinated (14,15). Compared with persons 18–39 years of age, persons 12–17 years of age were less likely to have received a delayed second dose. On May 10, 2021, EUA was granted for COVID-19 vaccine use in persons 12– 15 years of age, and peak adolescent vaccination rates were observed during summer 2021, immediately before the start of the 2021–22 school year (16,17). Lower rates of delayed second-dose vaccine receipt by those 12–17 years of age may have partially resulted from parent and child desire to return to in-person learning and from vaccination encouragement by or mandates from schools (18–20).

In our analyses, receipt of the second vaccine dose was more likely to have been delayed by initial Moderna vaccine recipients than by initial Pfizer-BioNTech recipients. In the context of our analysis, given the shorter recommendation period for the second dose of Pfizer-BioNTech vaccine, the definition of delayed second dose (>42 days) gave Pfizer recipients a window of 7 more days (beyond the vaccine-specific recommended dosing interval) than Moderna recipients to complete a second dose, which might contribute to the result. Previous studies suggested that Moderna recipients were more likely to have experienced side effects (especially after the second dose) than were Pfizer-BioNTech recipients (21,22). Fear of side effects may also have contributed to the higher percentage of delayed second doses among Moderna recipients (23).

When compared with first-dose recipients who were White, members of several racial/ethnic minority groups were more likely to have delayed or missed the second dose, including Hispanic, Black, and American Indian/Alaska Native; this finding is consistent with reports from other studies that uptake of COVID-19 vaccination and other vaccinations was lower among members of these minority groups (24–26). Many factors may contribute to this disparity. Poverty rates are higher among Black (19.5%) and

Table 1. Timing of second dose of a 2-dose primary mRNA COVID-19 vaccine series, by sociodemographic factors, United States,	
December 14, 2020–December 31, 2021*	

	Second dose timing, no. (%)			-
Variable	Timely†	Delayed‡	Missed§	Total, no. (%)
Total	135,979,226 (87.25)	5,224,993 (3.35)	14,643,23 (9.40)	155,847,451
Vaccine type, dose 1				
Moderna	53,478,853 (87.04)	2,384,368 (3.88)	5,577,569 (9.08)	61,440,790
Pfizer-BioNTech	82,500,373 (87.39)	2,840,625 (3.01)	9,065,663 (9.60)	94,406,661
Age group, y	· · ·		· · ·	
12–17	9,762,549 (86.60)	280,348 (2.49)	1,230,395 (10.91)	11,273,292
18–39	39,414,160 (85.13)	1,621,400 (3.50)	5,264,452 (11.37)	46,300,012
40–64	52,589,787 (88.27)	1,934,658 (3.25)	5,053,236 (8.48)	59,577,681
<u>&gt;</u> 65	34,212,730 (88.41)	1,388,587 (3.59)	3,095,149 (8.00)	38,696,466
Sex				
Μ	62,548,887 (86.85)	2,393,426 (3.32)	7,076,540 (9.83)	72,018,853
F	73,430,339 (87.60)	2,831,567 (3.38)	7,566,692 (9.03)	83,828,598
Urbanicity	· · · ·			
Metro	120,443,535 (87.14)	4,633,895 (3.35)	13,145,421 (9.51)	138,222,851
Nonmetro	15,535,691 (88.15)	591,098 (3.35)	1,497,811 (8.50)	17,624,600
Social Vulnerability Index (12)			3 2	
High	41,938,563 (85.92)	1,873,526 (3.84)	5,003,810 (10.25)	48,815,899
Medium	54,681,094 (86.36)	2,090,878 (3.30)	6,544,599 (10.34)	63,316,571
Low	39,359,569 (90.04)	1,260,589 (2.88)	3,094,823 (7.08)	43,714,981
Race/ethnicity	· · · ·			
Hispanic	14,678,149 (83.38)	622,364 (3.54)	2,302,543 (13.08)	17,603,056
Black	9,711,675 (86.24)	446,893 (3.97)	1,102,700 (9.79)	11,261,268
American Indian/Alaska Native	860,111 (75.91)	54,520 (4.81)	218,355 (19.27)	1,132,986
Asian/OPI	6,047,962 (88.09)	210,615 (3.07)	607,609 (8.85)	6,866,186
White	58,829,793 (90.17)	1,972,730 (3.02)	4,445,116 (6.81)	65,247,639
Other/unknown	45,851,536 (85.33)	1,917,871 (3.57)	5,966,909 (11.10)	53,736,316
Region		· · · · · ·		
Šouth	41,188,846 (86.15)	1,775,680 (3.71)	4,844,461 (10.13)	47,808,987
Midwest	28,738,970 (91.57)	811,360 (2.59)	1,832,846 (5.84)	31,383,176
Mountain	11,446,355 (86.39)	574,949 (4.34)	1,227,706 (9.27)	13,249,010
Pacific	27,077,135 (83.19)	1,254,754 (3.86)	4,216,649 (12.95)	32,548,538
Noncontiguous	517,084 (74.17)	28,439 (4.08)	151,668 (21.75)	697,191
Northeast	27,010,836 (89.56)	779,811 (2.59)	2,369,902 (7.86)	30,160,549

\*Pfizer-BioNTech, https://www.pfizer.com; Moderna, https://www.modernatx.com. OPI, other Pacific Islander.

+Second dose administered <42 d after first dose.

‡Second dose administered >42 d after second dose

§Received the first dose but no matching second dose on record.

#### RESEARCH

primary mRNA COVID-19 vaccine se	lies, United States,	•	51, 2021	Model 2	
	Model 1				
	Delayed second dose, $\dagger n = 141,204,219$		Missed second dose,‡ n = 155,847,451		
	Coefficient		Coefficient		
Variable	estimate	OR (95% CI)	estimate	OR (95% CI)	
Vaccine type, dose 1				/	
Moderna	0.237	1.267 (1.265–1.270)§	-0.012	0.988 (0.987–0.989)	
Pfizer-BioNTech	Referent		Referent		
Age group,y					
12–17	-0.271	0.763 (0.759–(0.766)§	-0.064	0.938 (0.936–0.940)	
40–64	-0.112	0.894 (0.892–0.896)	-0.301	0.740 (0.739–0.741)§	
<u>&gt;</u> 65	-0.008	0.992 (0.990-0.995)	-0.298	0.743 (0.741–0.744)§	
18–39	Referent		Referent		
Sex					
F	0.006	1.006 (1.004–1.008)	-0.082	0.922 (0.921-0.923)	
Μ	Referent	. , ,	Referent	· · · · ·	
Urbanicity					
Metro	0.048	1.049 (1.046–1.052)	-0.038	0.963 (0.961-0.965)	
Nonmetro	Referent		Referent	, , , , , , , , , , , , , , , , , , ,	
Social Vulnerability Index (12)					
High	0.181	1.198 (1.196–1.201)§	0.155	1.168 (1.166–1.170)§	
Medium	0.092	1.096 (1.094–1.099)	0.260	1.297 (1.295–1.299)§	
Low	Referent		Referent	(	
Race/ethnicity					
Hispanic	0.159	1.172 (1.168–1.175)§	0.560	1.751 (1.748–1.754)§	
Black	0.270	1.310 (1.305–1.314)§	0.320	1.377 (1.373–1.380)§	
American Indian/Alaska Native	0.411	1.508 (1.494–1.522)§	1.015	2.760 (2.746–2.774)§	
Asian/OPI	0.010	1.010 (1.005–1.015	0.128	1.137 (1.134–1.140)	
Other/unknown	0.117	1.124 (1.122–1.127)	0.397	1.487 (1.485–1.489)§	
White	Referent	()	Referent		
Region					
South	0.354	1.425 (1.421–1.429)§	0.277	1.319 (1.317–1.322)§	
Midwest	-0.007	0.993 (0.990–0.996)	-0.246	0.782 (0.780–0.783) §	
Mountain	0.499	1.648 (1.641–1.655)§	0.070	1.072 (1.069–1.075)	
Pacific	0.410	1.507 (1.503–1.512)§	0.448	1.566 (1.563–1.568)§	
Noncontiguous	0.634	1.886 (1.863–1.909)§	1.111	3.038 (3.020–3.056)§	
Northeast	Referent	1.000 (1.000–1.909)8	Referent	0.000 (0.020-0.000)8	
nonneast	I VEIEI EI II		IVEIEIEIII		

 Table 2. Logistic regression models examining sociodemographic factors associated with delayed or missed second dose of a 2-dose primary mRNA COVID-19 vaccine series, United States, December 14, 2020–December 31, 2021\*

\*Pfizer-BioNTech, https://www.pfizer.com; Moderna, https://www.modernatx.com. OPI, Other Pacific Islander; OR, odds ratio.

+Second dose administered >42 d after first dose. This model examins factors associated with a delayed second dose, conditional on receiving a second dose.

‡Received the first dose but no matching second dose on record.

Hispanic (17.0%) than among White (8.2%) persons (27). Lower-income persons may be concerned about taking time off work to get vaccinated and to recuperate should they experience side effects (28,29). In addition, this racial/ethnic disparity may in part reflect vaccine access barriers for getting a timely second dose among Black and Hispanic persons (30). In comparison, Asian first-dose recipients were more likely to receive a timely second dose, which may reflect lower vaccine hesitancy observed among this group (24). These observations all highlight the value of knowing which barriers prevent timely second-dose completion for racial/ethnic minority recipients.

Delayed or missed second doses were less likely among those who reside in low SVI tertile counties than among those who reside in high SVI tertile counties. SVI comprises 4 themes (socioeconomic status, household composition and disability, minority status and language, and housing and transportation) constructed by using 15 social and environmental variables from the US Census (13). Lower SVI scores indicate that an area is less socially vulnerable. Previous research found that COVID-19 vaccine coverage was lower in rural counties than in urban counties (31). Residents of communities within more socially vulnerable areas may have more barriers to accessing vaccination providers, including limited transportation options, higher disability, and reduced ability to seek out or engage with vaccine providers (32,33). Technologic disparities and reduced health literacy resulting from language and education barriers could contribute to the finding that those able to receive a first dose missed or delayed receipt of their second dose, especially if challenges involved accessing information regarding vaccine availability or scheduling a second dose within the appropriate time interval (34).

Recipients who resided in counties in the Northeast region were more likely than recipients in other

<sup>§</sup>Factors with OR >1.150 or <0.850

regions to receive a timely second dose and less likely to miss their second dose. The Northeast region has reported the highest vaccination coverage since vaccine availability, which may in part reflect the fact that this region has the highest per capita income and the lowest percentage of uninsured persons, both of which have been correlated with vaccination coverage (35). The population in the Northeast region is also older and has more college graduates, which are 2 population characteristics associated with lower vaccine hesitancy and higher COVID-19 vaccination coverage (36,37). In addition, compared with other US regions, Northeast jurisdictions promoted vaccinations at different administrative levels (e.g., local or state), including vaccine mandates and proof-of-vaccination requirements for indoor dining, indoor entertainment venues, and large gatherings (38,39). Such policies and cultural norms may also have contributed to populations receiving their second vaccine dose on time.

First among the limitations of our study, a small percentage of records submitted to CDC lacked recipients' county of residence information (8.8%), which in some states contributed to the loss of sample size for generation of SVI and urbanicity measures. Race/ ethnicity data were missing on 30% of records, which may affect the accuracy of findings related to race/ethnicity. Race/ethnicity information is not a customary unit of data gathered when arranging vaccination appointments, unlike age (date of birth) or sex. Missing race/ethnicity data result in part from data-reporting limitations in some counties and states and from incomplete data collection/reporting at the beginning of vaccine rollout. Second, in our analysis, identifying second-dose recipients depended on the link between vaccination records in jurisdiction-specific immunization information systems. Persons who received a second dose in a different jurisdiction from that of their first dose or for whom we were unable to match first and second primary series doses could not be represented accurately in these results. Third, persons who received the first dose in the fall of 2021 (e.g., September) had fewer months in which to receive their second dose and be matched than did those who received their first dose early in 2021 (because of our cutoff of December 31, 2021). Thus, we would not have captured any delayed second doses for those who received their second dose in 2022 (i.e., after the cutoff); this population would have been defined as having missed the second dose and was included in the model examining risk factors associated with having missed the second dose. Fourth, characteristics other than the sociodemographic factors that we analyzed could have been associated with series completion.

Because vaccine effectiveness against infection and hospitalization has been found to be higher with an extended (6–8-week) interval than with a standard (3–4-week) interval (40), CDC provided guidance in March 2022 that an 8-week interval might be optimal for some persons, especially for men and boys 12–39 years of age (41). Future studies of delayed seconddose completion of the mRNA primary series should consider that newer recommended intervals between first and second doses may be longer than the intervals that we considered here.

Our study highlights demographic factors associated with delayed or missed second doses in the 2-dose primary series of mRNA COVID-19 vaccine in the United States and identifies population subgroups that may benefit from outreach and encouragement to receive subsequent doses on time. Second doses were more likely to be delayed or missed for members of several racial/ethnic minority groups, persons <40 years of age, persons living in more socially vulnerable or nonmetro areas, and persons living in regions other than the Northeast. Interventions and efforts addressing social and health inequalities and promoting vaccine-related policies can potentially increase access and demand for COVID-19 vaccine and improve subsequent dose completion.

#### Acknowledgments

We thank the COVID-19 Vaccine Task Force, the US Department of Defense, immunization program managers, immunization information system managers, and other staff members of the immunization programs in the 64 jurisdictions and 5 federal entities who provided these data.

#### About the Author

Dr. Meng, with CDC's National Center for Immunization and Respiratory Diseases, has served as data science advisor/manager for the CDC COVID-19 response for the past 2 years, including on the Vaccine Task Force, the Health Systems & Worker Safety Task Force, and the Data, Analytics & Visualization Task Force. Her primary research interest is the use of big data and modeling to understand factors associated with vaccine uptake and coverage and vaccination intent.

#### References

 Oliver SE, Gargano JW, Marin M, Wallace M, Curran KG, Chamberland M, et al. The Advisory Committee on Immunization Practices' interim recommendation for use of Pfizer-BioNTech COVID-19 vaccine – United States, December 2020. MMWR Morb Mortal Wkly Rep. 2020;69:1922–4. https://doi.org/10.15585/mmwr.mm6950e2

#### RESEARCH

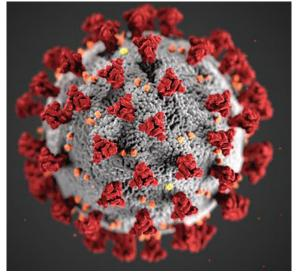
- Oliver SE, Gargano JW, Marin M, Wallace M, Curran KG, Chamberland M, et al. The Advisory Committee on Immunization Practices' interim recommendation for use of Moderna COVID-19 vaccine – United States, December 2020. MMWR Morb Mortal Wkly Rep. 2021;69:1653–6. https://doi.org/10.15585/mmwr.mm695152e1
- Dooling K, Marin M, Wallace M, McClung N, Chamberland M, Lee GM, et al. The Advisory Committee on Immunization Practices' updated interim recommendation for allocation of COVID-19 vaccine–UnitedStates, December 2020. MMWR Morb Mortal Wkly Rep. 2021 ;69:1657–60. https://doi.org/10.15585/mmwr.mm695152e2
- Kriss JL, Reynolds LE, Wang A, Stokley S, Cole MM, Harris LQ, et al.; CDC COVID-19 Vaccine Task Force. COVID-19 vaccine second-dose completion and interval between first and second doses among vaccinated persons – United States, December 14, 2020-February 14, 2021. MMWR Morb Mortal Wkly Rep. 2021;70:389–95. https://doi.org/10.15585/mmwr.mm7011e2
- Wallace M, Woodworth KR, Gargano JW, Scobie HM, Blain AE, Moulia D, et al. The Advisory Committee on Immunization Practices' interim recommendation for use of Pfizer-BioNTech COVID-19 vaccine in adolescents aged 12–15 years-United States, May 2021. MMWR Morb Mortal Wkly Rep. 2021;70:749–52. https://doi.org/ 10.15585/"mmwr.mm7020e1
- Fast HE, Zell E, Murthy BP, Murthy N, Meng L, Scharf LG, et al. Booster and additional primary dose COVID-19 vaccinations among adults aged ≥65 years – United States, August 13, 2021-November 19, 2021. MMWR Morb Mortal Wkly Rep. 2021;70:1735-9. https://doi.org/ 10.15585/mmwr.mm7050e2
- Anders C. 15 million people in the U.S. have missed their second dose of the coronavirus vaccine, CDC says [cited 2022 Jan 30]. https://www.washingtonpost.com/ health/2021/07/02/missed-second-dose-covid19-vaccine
- Bradley T, Grundberg E, Selvarangan R, LeMaster C, Fraley E, Banerjee D, et al. Antibody responses after a single dose of SARS-CoV-2 mRNA vaccine. N Engl J Med. 2021;384:1959–61. https://doi.org/10.1056/NEJMc2102051
- Bar-On YM, Goldberg Y, Mandel M, Bodenheimer O, Freedman L, Kalkstein N, et al. Protection of BNT162b2 vaccine booster against Covid-19 in Israel. N Engl J Med. 2021;385:1393–400. https://doi.org/10.1056/NEJMoa2114255
- Doria-Rose N, Suthar MS, Makowski M, O'Connell S, McDermott AB, Flach B, et al. mRNA-1273 Study Group. Antibody persistence through 6 months after the second dose of mRNA-1273 vaccine for Covid-19. N Engl J Med. 2021;384:2259–61. https://doi.org/10.1056/NEJMc2103916
- Centers for Disease Control and Prevention. Vaccine Administration Management System (VAMS) program information [cited 2022 Jan 30]. https://www.cdc.gov/ vaccines/covid-19/reporting/vams/program-information.html
- Agency for Toxic Substances and Disease Registry. CDC/ATSDR Social Vulnerability Index [cited 2022 Jan 30]. https://www.atsdr.cdc.gov/placeandhealth/svi/index.html
- Centers for Disease Control and Prevention. NCHS urban-rural classification scheme for counties [cited 2022 Jan 30]. https://www.cdc.gov/nchs/data\_access/ urban\_rural.htm#2013\_urban-rural\_classification\_scheme\_ for\_counties
- Barek MA, Aziz MA, Islam MS. Impact of age, sex, comorbidities and clinical symptoms on the severity of COVID-19 cases: a meta-analysis with 55 studies and 10014 cases. Heliyon. 2020;6:e05684. https://doi.org/10.1016/ j.heliyon.2020.e05684

- 15. Centers for Disease Control and Prevention. COVID-19 risks and vaccine information for older adults [cited 2021 Aug 4]. https://www.cdc.gov/aging/covid19/covid19-olderadults.html
- Kates J, Michaud J, Tolbert J, Artiga S, Orgera K; Kaiser Family Foundation. KFF COVID-19 Vaccine Monitor: winter 2021 update on parents' views of vaccines for kids [cited 2022 Jan 30]. https://www.kff.org/coronavirus-covid-19/pollfinding/kff-covid-19-vaccine-monitor-winter-2021-updateon-parents-views-of-vaccines
- Murthy BP, Zell E, Saelee R, Murthy N, Meng L, Meador S, et al. COVID-19 vaccination coverage among adolescents aged 12–17 years – United States, December 14, 2020–July 31, 2021. MMWR Morb Mortal Wkly Rep. 2021;70:1206–13. https://doi.org/10.15585/mmwr.mm7035e1
- Camera L. Survey shows parents clamoring for in-person learning despite spike in COVID-19 cases [cited 2022 Mar 4]. https://www.usnews.com/news/education-news/ articles/2021-08-18/survey-shows-parents-clamoring-forin-person-learning-despite-spike-in-covid-19-cases
- Goldstein D. Los Angeles mandates vaccines for students 12 and older [cited 2022 Mar 4]. https://www.nytimes. com/2021/09/09/us/la-vaccine-mandate-students-schools. html
- 20. Camera L. School vaccine mandates: here they come [cited 2022 Mar 4]. https://www.usnews.com/news/ national-news/articles/2021-08-31/school-vaccinemandates-here-they-come
- Meo SA, Bukhari IA, Akram J, Meo AS, Klonoff DC. COVID-19 vaccines: comparison of biological, pharmacological characteristics and adverse effects of Pfizer/BioNTech and Moderna vaccines. Eur Rev Med Pharmacol Sci. 2021;25:1663– 9. https://doi.org/10.26355/eurrev\_202102\_24877
- Chapin-Bardales J, Gee J, Myers T. Reactogenicity following receipt of mRNA-based COVID-19 vaccines. JAMA. 2021;325:2201–2. https://doi.org/10.1001/ jama.2021.5374
- 23. Ismail L. Doctors say some are opting out of second vaccine dose in fear of side effects [cited 2022 Mar 4]. https://www. newschannel5.com/news/doctors-say-some-are-opting-out-of-second-vaccine-dose-in-fear-of-side-effects
- Momplaisir FM, Kuter BJ, Ghadimi F, Browne S, Nkwihoreze H, Feemster KA, et al. Racial/ethnic differences in COVID-19 vaccine hesitancy among health care workers in 2 large academic hospitals. JAMA Netw Open. 2021;4:e2121931. https://doi.org/10.1001/ jamanetworkopen.2021.21931
- Lu PJ, O'Halloran A, Williams WW, Lindley MC, Farrall S, Bridges CB. Racial and ethnic disparities in vaccination coverage among adult populations in the U.S. Am J Prev Med. 2015;49(Suppl 4):S412–25. https://doi.org/10.1016/ j.amepre.2015.03.005
- 26. Nguyen KH, Anneser E, Toppo A, Allen JD, Scott Parott J, Corlin L. Disparities in national and state estimates of COVID-19 vaccination receipt and intent to vaccinate by race/ethnicity, income, and age group among adults ≥ 18 years, United States. Vaccine. 2022;40:107–13. https://doi.org/10.1016/j.vaccine.2021.11.040
- Shrider EA, Kollar M, Chen F, Semega J. Income and poverty in the United States: 2020 [cited 2022 Mar 4]. https://www. census.gov/library/publications/2021/demo/p60-273.html
- Goldman N, Pebley AR, Lee K, Andrasfay T, Pratt B. Racial and ethnic differentials in COVID-19-related job exposures by occupational standing in the US. PLoS One. 2021;16:e0256085.https://doi.org/10.1371/ journal.pone.0256085

- Hamel L, Lopes L, Sparks G, Kirzinger A, Kearney A, Strokes M, et al.; Kaiser Family Foundation. KFF COVID-19 vaccine monitor: October 2021 [cited 2022 Jan 30]. https://www.kff.org/coronavirus-covid-19/poll-finding/ kff-covid-19-vaccine-monitor-october-2021
- Rusoja EA, Thomas BA. The COVID-19 pandemic, Black mistrust, and a path forward. EClinicalMedicine. 2021; 35:100868. https://doi.org/10.1016/j.eclinm.2021.100868
- Saelee R, Zell E, Murthy BP, Castro-Roman P, Fast H, Meng L, et al. Disparities in COVID-19 vaccination coverage between urban and rural counties – United States, December 14, 2020–January 31, 2022. MMWR Morb Mortal Wkly Rep. 2022;71:335–40. https://doi.org/10.15585/mmwr.mm7109a2
- Ryerson AB, Rice ČE, Hung MČ, Patel SA, Weeks JD, Kriss JL, et al. Disparities in COVID-19 vaccination status, intent, and perceived access for noninstitutionalized adults, by disability status – National Immunization Survey Adult COVID module, United States, May 30-June 26, 2021. MMWR Morb Mortal Wkly Rep. 2021;70:1365–71. https://doi.org/10.15585/mmwr.mm7039a2
- Haggerty J, Levesque JF, Harris M, Scott C, Dahrouge S, Lewis V, et al. Does healthcare inequity reflect variations in peoples' abilities to access healthcare? Results from a multi-jurisdictional interventional study in two high-income countries. Int J Equity Health. 2020;19:167. https://doi.org/ 10.1186/s12939-020-01281-6
- Press VG, Huisingh-Scheetz M, Arora VM. Inequities in technology contribute to disparities in COVID-19 vaccine distribution. JAMA Health Forum. 2021;2:e210264. https://doi.org/10.1001/jamahealthforum.2021.0264
- 35. Mollalo A, Tatar M. Spatial modeling of COVID-19 vaccine hesitancy in the United States. Int J Environ Res Public Health. 2021;18:9488. https://doi.org/10.3390/ijerph18189488
- Levenson E. These are the states with the highest and lowest vaccination rates [cited 2021 May 10]. https://www.cnn. com/2021/05/10/us/us-vaccination-rates-states
- Willis DE, Andersen JA, Bryant-Moore K, Selig JP, Long CR, Felix HC, et al. COVID-19 vaccine hesitancy: race/ ethnicity, trust, and fear. Clin Transl Sci. 2021;14:2200–7. https://doi.org/10.1111/cts.13077
- Kaiser Family Foundation. State COVID-19 data and policy actions [cited 2022 Jan 30]. https://www.kff.org/report-section/state-covid-19-data-and-policy-actions-policy-actions
- Levenson E. New York City now enforcing Covid-19 vaccine requirement for most indoor activities [cited 2022 Mar 4]. https://www.cnn.com/2021/09/13/us/new-york-vaccinepassport/index.html
- 40 Amirthalingam G, Bernal JL, Andrews NJ, Whitaker H, Gower C, Stowe J, et al. Serological responses and vaccine effectiveness for extended COVID-19 vaccine schedules in England. Nat Commun. 2021;12:7217. https://doi.org/10.1038/s41467-021-27410-5
- 41. Wallace M, Moulia D, Blain AE, Ricketts EK, Minhaj FS, Link-Gelles R, et al.; Centers for Disease Control and Prevention. The Advisory Committee on Immunization Practices' recommendation for use of Moderna COVID-19 vaccine in adults aged ≥18 years and considerations for extended intervals for administration of primary series doses of mRNA COVID-19 vaccines – United States, February 2022. MMWR Morb Mortal Wkly Rep. 2022;71:416–21. https://doi.org/10.15585/mmwr.mm7111a4

Address for correspondence: Terence Chorba, Centers for Disease Control and Prevention, 1600 Clifton Rd NE, Mailstop US 12-4, Atlanta, GA 30329-4027, USA: email: tlc2@cdc.gov

# **EID Podcast** Isolation Cocoon, May 2020—After Zhuangzi's Butterfly Dream



For many people, the prolonged period of social distancing during the coronavirus disease pandemic felt frightening, uncanny, or surreal.

For Ron Louie, the sensation was reminiscent of a moth taking refuge in its cocoon, slumbering in isolation as he waited for better days ahead.

In this EID podcast, Dr. Ron Louie, a clinical professor in Pediatrics Hematology-Oncology at the University of Washington in Seattle, reads and discusses his poem about the early days of the pandemic.

Visit our website to listen: https://go.usa.gov/x6W9A

# EMERGING INFECTIOUS DISEASES®